Economics

Issues

28 July 2021





The Australian economy will be hit hard – rebound not until late 2021

- We expect the Australian economy to contract by 2.7% over Q3 21, following a forecast 0.6% increase in Q2 21.
- A meaningful rebound in production is not expected until November; we forecast a lift in GDP of 1.9% in Q4 21.
- Employment will decline significantly over the next few months because of the lockdown in Greater Sydney we expect a fall in employment of ~300k in NSW with the bulk of the job losses showing up in the August labour force survey.
- Unemployment will rise more modestly than the fall in employment would suggest as the vast majority of people who are stood down in NSW will exit the labour force temporarily, as was the case last year.
- Our forecast is for the unemployment rate to peak at 5.6% in October 2021 and to be 5.2% at end-2021.
- We retain our view that economic outcomes will be very strong next year and forecast GDP growth of 3.3% in 2022 (following a 3.6% increase in 2021) and the unemployment rate to be 4.5% at end-2022.
- We push out our call for the RBA to commence normalising the cash rate to May 2023 (from November 2022 previously).
- We expect the RBA to delay the already announced taper of its bond buying program until February 2022 and see them continuing to purchase bonds at a pace of \$A5bn per week until then.

Overview

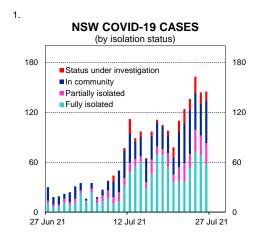
For most of H1 21 Australia looked on track to live up to its namesake as "the lucky county". Economic outcomes were strong, COVID-19 was by and large not circulating in the community and the vaccine rollout was moving forward, albeit slowly. We appeared very much on course to end the year with an unemployment rate of $\sim 4.5\%$ and the vast majority of the adult population vaccinated. Australian exceptionalism would once again shine and the world would look upon us with envious eyes and wonder how exactly we pulled it off.

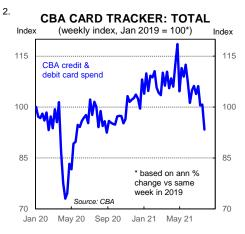
That idyllic scenario, however, has not materialised and the economy has hit a major pothole before we've reached the vaccine finish line. The COVID-19 situation in NSW in particular has significantly altered the economic landscape in the near term. As a result, our economic forecasts for H2 21 have been sent to the shredder.

A deep contraction in GDP over Q3 21 is now a fait accompli. It is the inevitable consequence of shutting down large parts of the economy. Employment will fall and unemployment will rise. But outcomes across the country will vary greatly. The Australian economy will become two-speed. The NSW economy will contract heavily over Q3 21 as restrictions to limit the spread of the virus reduce the production of goods and services. In contrast, the rest of Australia is likely to expand modestly, subject of course to any further COVID-related distributions.

Substantial policy support will once again be needed to ensure that the economic rebound is swift when restrictions are eased. The recently announced fiscal support is <u>significant</u>, but we suspect that policymakers will once again err on the side of doing too much rather than not enough and further stimulus is likely.

In this note we discuss our updated central scenario for the Australian economy and the RBA.







The vaccine rollout and our underpinning assumptions

The rollout of the vaccine is incredibly important for the economic outlook because at this juncture policymakers have sought to achieve herd immunity through vaccinations rather than exposure to the virus. As the new member of our team Stephen Wu wrote <u>last week</u>, we haven't heard anything definitive from policymakers on what share of the population would need to be vaccinated to re-open borders and prevent lockdowns. But it appears that policymakers are targeting an 80% vaccination based on figures that experts and government officials have floated.

Our modelling indicates that it will take until at least late October before 80% of the 16+ population are vaccinated (charts 3 and 4). Our working assumption therefore is that Greater Sydney has a significant number of restrictions in place until the middle of Q4 21.

Whilst this seems like a worst case scenario, it is now our base case given the higher transmission rate of the delta strain. Put another way, new daily COVID-19 cases active in the community in NSW are unlikely to reach zero over an extended time period. Therefore, based on the NSW Government's current reaction function, restrictions are only likely to be partially removed until a yet-to-be-determined vaccine threshold has been reached, which we put at 80%.

We assume that lockdowns in Victoria and South Australia achieve the desired outcome and daily new COVID-19 cases active in the community do not resurface. Notwithstanding, there will be some lingering restrictions in Victoria that will weigh on economic in the near term activity. The risk remains that there are further snap lockdowns across the country until the vaccine threshold has been reached.

GDP in 2021

Greater Sydney's contribution to GDP is estimated to be around 25% while the NSW economy is worth 32% of the national economy (chart 5). Based on our internal data on card spend and the recent experience with lockdowns, we estimate that once construction is turned back on each week of lockdown will shave ~\$A1bn off GDP (0.2% of quarterly GDP).

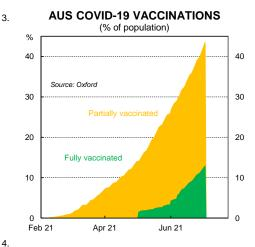
We therefore expect NSW state final demand (SFD) to contract by a large ~9% in Q3 21. The economy is forecast to modestly expand across the rest of Australia. As such, we forecast GDP to contract by 2.7% in Q3 21, following an expected 0.6% increase in Q2 21. The weakness will largely be in household consumption. Our CBA card spend data highlights how services spend has already been hit hard over recent weeks (chart 6).

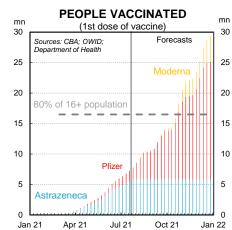
GDP growth should lift strongly in Q4 21 as restrictions in NSW are eased. However, on our figuring the bounce to economic activity will not come through until midway through the December quarter. This means that GDP will only partially rebound in Q4 21 from the large contraction anticipated in Q3 21 and we expect to end the year with GDP lower than its forecast Q2 21 high.

We have pencilled in a lift in Q4 21 GDP of 1.9% that would on our figuring see GDP in the December quarter 0.9% below its Q2 21 level. The economy is expected to be above the Q2 21 level of GDP in Q1 22.

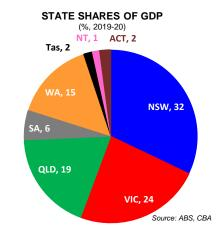
The labour market in 2021

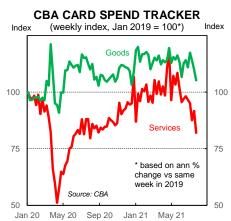
Around 22% of the national workforce is employed in Greater Sydney. Over April and May 2020 when Australia went into a national lockdown, employment in Greater Sydney fell by 200k. Over the same period unemployment rose by a much smaller 50k (chart 7). The difference between the much larger decline in employment relative to the increase in unemployment is reconciled by the sharp fall in the participation rate. Most workers stood down because of a lockdown





5







do not look for another job while in lockdown. It should be noted that JobKeeper was available to eligible businesses in April and May 2020, when the big contraction in employment occurred.

Our expectation is that in the absence of another JobKeeper style program the contraction in employment will be larger this time in Greater Sydney. And given the lockdown will go for longer than the lockdown last year we forecast employment to contract by ~300k in NSW (the bulk of the fall will be Greater Sydney but there will also be some job losses in the rest of NSW).

The significant majority of workers stood down in NSW will drop out of the labour force – there will simply be no jobs available for the vast majority of these workers. This means that the participation rate will fall and the rise in unemployment will be a lot more modest than the fall in employment (CBA expects an increase in unemployment of ~50k).

On our calculations the unemployment will peak at 5.6% in October.

The improvement in the labour market towards the end of the December quarter sees the unemployment rate at 5.2% at end-2021.

The economy in 2022

Despite the big negative setback, strong economic outcomes through the first half of 2021 when COVID-related disruptions were pretty minimal give us an insight into what we can expect in 2022 when the economy has clear air from the virus (recall that the unemployment rate was 4.9% in June).

The rapidly tightening labour market over H2 21 showed what can be achieved when fiscal and monetary policy are working in tandem and growth in labour market supply is contained. Put another way, policymakers have the blueprint to generate a tight labour market again.

It is our expectation that 2022 will be an incredibly good year for the Australian economy - provided the successful rollout of the vaccine means that COVID-19 restrictions are no longer imposed on the domestic economy.

The RBA will continue to run exceptionally loose monetary policy while the 2021 Budget indicates fiscal settings will remain expansionary. The international border will reopen which will boost demand in the economy whilst growth in labour market supply is not expected to catapult back to its pre-COVID levels. In turn this will help the labour market to tighten quickly, which will enable wages growth to accelerate.

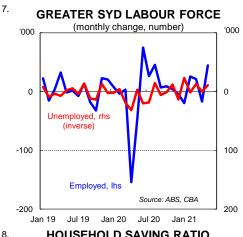
Households will be armed with an unprecedented war-chest of savings that will continue to accumulate over H2 21. Our forecasts for household consumption and income over H2 21 mean that the savings rate will increase from an already elevated level, which is likely to see additional savings accrue of ~\$A60bn (chart 8). On our figuring this means that over the pandemic households will have put away \$A200bn above and beyond what is normally saved (10% of GDP). Finally and importantly, next year households and businesses will be operating in an environment of less COVID-related uncertainty which will propel 'animal spirits' higher.

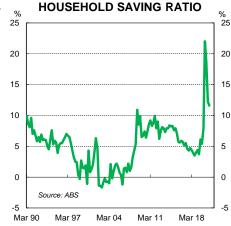
We forecast GDP to grow by 3.3% in 2022 following a 3.6% increase in 2021 (chart 9).

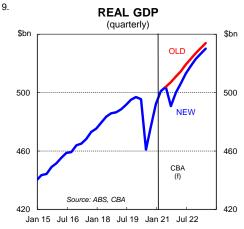
The unemployment rate is forecast to be 4.5% at end-2022 and to continue trending lower through 2023 (chart 10).

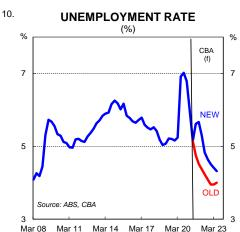
The RBA from here

Our call for the RBA to commence normalising the cash rate from November 2022 was predicated on the assumption that any outbreaks of COVID-19 were











traced and well contained, and significant restrictions were not reimposed for an extended period. That assumption of course has not transpired. Indeed the number of daily COVID-19 cases in NSW began accelerating from the day that we published the RBA rate hike call on 23 June; Murphy's law.

The negative shock to the economy, particularly the labour market, over the next few months will mean that it takes a little longer for wages pressures to fully emerge. There is still likely to be pockets of wages growth, but the big shock to the NSW labour market will have an impact on national outcomes. We have downwardly revised our forecast profile for wages growth and now look for wages growth to be 2.7%/yr at end-2022 (vs 2.9% previously). This means that a tightening cycle is unlikely to commence until 2023.

Our central scenario now has the RBA delivering the first hike in the cash rate in May 2023. We have pencilled in an increase of 15bp, which would take the cash rate to 0.25%. We expect that to be followed by an increase of 25bp in June 2023. We have three further 25bp hikes in Q3 23, Q4 23 and Q1 24 that would take the cash rate to 1.25%, the level at which we assess the cash rate to be neutral based on household debt servicing (charts 11, 12 and 13).

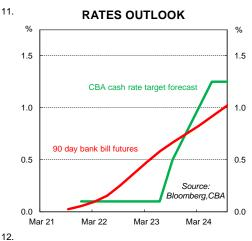
In summary, the pace of policy normalisation remains the same, but we have pushed out the start date by six months. We think that the risks to our call are evenly balanced. On the one hand a booming economy in 2022 could see the RBA pull the rate hike trigger before May 2023 if inflation and wages pressures emerge more quickly than is implied in our updated profile. On the other hand, if labour market supply starts to ramp up quickly with the reopening of the international border over H2 22 it could put some downward pressure on wages growth and make it more difficult for the RBA to achieve its objective of inflation sustainably within the target.

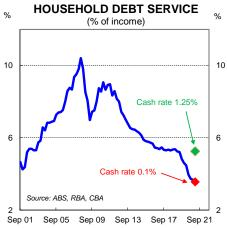
We updated our call on the RBA's bond buying program last week (see here). We expect the RBA to reverse its decision to taper the bond buying program from mid-September and we expect that announcement to be made at the August Board meeting (3 August). The impact on the economy of buying bonds at a rate of \$A4bn per week as opposed to \$A5bn a week is negligible. But the optics of tapering when the national economy is contracting means a decision not to proceed with the already announced taper looks most likely.

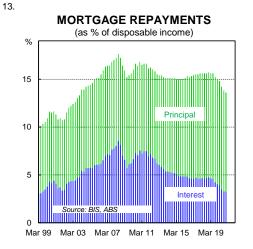
There is a risk that the RBA scales up its bond purchases (i.e. shifts from \$A5bn to \$A6bn per week), but we believe that any such gesture would largely be symbolic. As such, our working assumption is that the Board will simply announce they will continue to purchase bonds at the current rate of \$A5bn per week through to November.

We expect the RBA will continue buying bonds at a rate of \$A5bn per week from November 2021 and do not expect them to taper until February 2022. Our profile sees them taper bond purchases a little more aggressively to \$A3bn per week in February 2022. A further taper in May 2022 looks likely with bond purchases to be \$A2bn until August. We have the cessation of quantitative easing pencilled in at August 2022. This profile would see QE3 total ~\$A160bn.

Our full set up updated economic forecasts will be published in the Weekly Perspective on Friday.









Economic Insights Disclaimer

NOT INVESTMENT RESEARCH

Global Economic & Markets Research (**GEMR**) has prepared this report. GEMR is a business unit of Commonwealth Bank of Australia ABN 48 123 124 AFSL 234945 (**Bank**). References to the "**Group**" are to the Bank and its subsidiaries (including Commonwealth Securities Limited ABN 60 067 254 300 AFSL 238814, Commonwealth Australia Securities LLC and CBA Europe Ltd) and includes the directors, employees and representatives of the Bank and its subsidiaries.

No reliance

This report is not investment research and nor does it purport to make any recommendations. Rather, this report is for informational purposes only and is not to be relied upon for any investment purposes.

This report has been prepared without taking into account your objectives, financial situation (including your capacity to bear loss), knowledge, experience or needs. This report is not to be construed as an act of solicitation, or an offer, to buy or sell any financial products, or as a recommendation and/or investment advice. You should not act on the information contained in this report. To the extent that you choose to make any investment decision after having read this report you should not rely on it but consider its appropriateness and suitability to your own objectives, financial situation and needs, and, if appropriate, seek professional or independent financial advice, including tax and legal advice.

The Bank believes that the information contained in this report is correct, and any opinions, conclusions or recommendations made are reasonably held and are based on the information available at the time of its compilation. However, the Bank does not make, nor provide, any representation or warranty, either expressed or implied, as to the accuracy, reliability or completeness of any statement made in this report or its suitability to your needs. Any opinions, conclusions or recommendations made in this report are subject to change without notice and may differ, or be contrary, to the opinions, conclusions or recommendations expressed elsewhere by the Bank, or any member of the Group. The Bank is under no obligation to update, or keep current, the information contained in this report.

The information provided in this report may also include information that is indicative of what the expected outcomes might be, based on assumed facts that are contemplated in this report, and should not be relied upon. Any reliance on this information is at your own risk.

All material presented in this report, unless specifically indicated otherwise, is under copyright of the Bank. None of the material, nor its content, nor any copy of it, may be altered in any way, transmitted to, copied or distributed to any other party, without the prior written permission of the Bank.

Forward-Looking Statements, Valuations, Projections and Forecasts

This report may contain statements that are not purely historical in nature, but are 'forward-looking statements'. Such statements are, or will be, based upon certain assumptions. Actual events are difficult to predict and are beyond the control of the Bank. There can be no assurance that any estimated returns or projections can be realised. Past performance is not a reliable indicator of future performance.

Any valuations, projections and forecasts contained in this report are based on a number of assumptions and estimates and are subject to contingencies and uncertainties. The inclusion of any such valuations, projections and forecasts in this report should not be regarded as a representation or warranty by or on behalf of the Group or any person or entity within the Group that such valuations, projections and forecasts or their underlying assumptions and estimates will be met or realised.

Liability Disclaimer

The Group does not accept any liability for any loss or damage arising out of any error or omission in or from the information provided, or arising out of the use of all or any part of this report.

Data of the Bank

Any reference made to the term 'CBA data' means the proprietary data of the Bank that is sourced from the Bank's internal systems and may include, but is not limited to, credit card transaction data, merchant facility transaction data and applications for credit. The Bank takes reasonable steps to ensure that its proprietary data is accurate as at the time of compilation of this report.

This report may be based on CBA Data. The Institutional Banking & Markets Data (IB&M Data) team within the Bank provides raw data that may directly or indirectly relate to the themes that have been selected for coverage by the Chief Economist of GEMR. The IB&M Data team is subject to the same personal conflict requirements and trading restrictions as the GEMR team, and individuals are wall-crossed per report.

If applicable, any statistical data included in this report only takes into account CBA data. The Bank makes no representation or warranty as to the completeness of the data, as it may not reflect all trends in the market. Any reliance on this information is at your own risk.

All customer data used, or represented, in this report is anonymised and aggregated before analysis and is used, and disclosed, in accordance with the Group's Privacy Policy.

In certain circumstances Economic Insights reports may be viewed in advance of publication by the Bank's Marketing and Communications team in order to produce infographics for the report. The Economic Insights report will only be provided to the Bank's Marketing and Communications team in accordance with the Bank's conflicts management, confidentiality, information barrier policies and procedures, and trading restrictions.

Bank may act as a Market Maker

In the case of certain products, the Bank or one of its related bodies corporate is or may be the only market maker. Financial markets products have an element of risk. The level of risk varies depending on a product's specific attributes and how it is used. The Bank will enter into transactions on the understanding that the customer has:

- i. Made his/her own independent decision to enter into the transaction;
- ii. Determined that the transaction is appropriate;
- iii. Ensured he/she has the knowledge to evaluate and capacity to accept the terms, conditions and risks; and
- iv. Is not relying on any communication (including this report) from the Bank as advice.



Analyst Certification and Disclaimer

Each GEMR Analyst primarily responsible for the content of this report, in whole or in part, confirms that with respect to each security or issuer that the GEMR Analyst covered in this report:

- i. All of the views expressed accurately reflect his/her personal views about those securities or issuers; and
- ii. No part of his/her compensation was, is, or will be, directly or indirectly, related to the specific recommendations or views expressed by that GEMR Analyst in the report.

Each GEMR Analyst responsible for the preparation of this report may interact with the Bank's trading desk personnel, sales personnel and other constituents for the purpose of gathering, synthesizing, and interpreting market information to form an independent view. Each GEMR Analyst responsible for the preparation of this report may not hold, or trade in, securities that are the subject of this report or where they have offered a recommendation. Each GEMR Analyst must disclose, and receive approval, for all outside business interests from Compliance and the Head of GEMR prior to commencing the activity or within a week of joining the Group. The compensation of each GEMR Analyst involved in the preparation of this report is determined exclusively by GEMR management and senior Global Markets management (not including investment banking).

Conflicts of Interest

The Group may from time to time hold long or short positions in, and buy or sell, securities or derivatives that are referred to in this report. The Group may also engage in transactions in a manner that is inconsistent with the recommendations contained in this report.

Directors or employees of the Group may serve or may have served as officers or directors of the subject company of this report.

Fees

Unless agreed separately, the Bank does not charge any fees for any information provided in this report. You may be charged fees in relation to the financial products or other services the Bank provides. Applicable fees are set out in the relevant Financial Services Guide (FSG), relevant Product Disclosure Statement (PDS), relevant Terms & Conditions, and/or relevant contract.

Additional Information

This report is not directed to, nor is it intended for distribution to or use by, any person or entity, who is a citizen or resident of, or located in, any locality, state, country or jurisdiction where such distribution, publication availability or use would be contrary to any applicable laws or regulations, or would subject any entity within the Group to any registration or licencing requirement within such jurisdiction.

Complaints

If you have a complaint, the Bank's dispute resolution process can be accessed on 13 22 21 when in Australia, and +61 2 9841 7000 from overseas.

6



Global Economic & Markets Research

Stephen Halmarick	Chief Economist - Head of Global Economic & Markets Research	+612 9303 3030	stephen.halmarick@cba.com.au
Commodities		Telephone	Email Address
Vivek Dhar	Mining & Energy Commodities	+613 9675 6183	vivek.dhar@cba.com.au
Tobin Gorey	Agri Commodities Strategist	+612 9117 1130	tobin.gorey@cba.com.au
Economics		Telephone	Email Address
Gareth Aird	Head of Australian Economics	+612 9118 1100	gareth.aird@cba.com.au
Kristina Clifton	Senior Economist	+612 9117 7407	kristina.clifton@cba.com.au
Belinda Allen	Senior Economist	+612 9303 3110	ballen@cba.com.au
Stephen Wu	Economist	+612 99160986	Stephen.Wu@cba.com.au
Fixed Income & Currency Strategy		Telephone	Email Address
Martin Whetton	Head of Fixed Income & Currency Strategy	+612 9303 3557	martin.whetton1@cba.com.au
Philip Brown	Senior Fixed Income Strategist	+613 9675 7522	philip.brown@cba.com.au
Tally Dewan	Senior Securitisation Strategist	+612 9118 1105	tally.dewan@cba.com.au
Elias Haddad	Senior Currency Strategist	+442077105603	elias.haddad@cba.com.au
Joyce Yu	Credit Strategist	+612 9118 1126	joyce.yu@cba.com.au
International Economics		Telephone	Email Address
Joseph Capurso	Head of International Economics	+612 9118 1106	joseph.capurso@cba.com.au
Kim Mundy	Senior Economist and Senior Currency Strategist	+612 9118 1107	kimberley.mundy@cba.com.au
Kevin Xie	Senior Asia Economist	+852 2844 7360	Kevin.xie@cba.com.au
Carol Kong	Associate International Economics and Currency Strategy	+612 9303 8274	carol.kong@cba.com.au
Delivery Channels & Publications		Telephone	Ernail Address
Monica Eley	Internet/Intranet/Bloomberg/Database/Projects	+612 9118 1097	monica.eley@cba.com.au
Ai-Quynh Mac	Information Services	+612 9118 1102	maca@cba.com.au

Sales

Institutional		Telephone	Corporate	Telephone	
Syd	FX	+612 9117 0190	NSW	+612 9117 0377	
		+612 9117 0341	VIC	+612 9675 7737	
	Fixed Income	+612 9117 0020	SA/NT	+618 8463 9011	
	Japan Desk	+612 9117 0025	WA	+618 9215 8201	
Melb		+613 9675 6815	QLD	+617 3015 4525	
		+613 9675 7495	NZ	+64 9375 5738	
		+613 9675 6618	Metals Desk	+612 9117 0069	
		+613 9675 7757	Agri Desk	1800 633 957	
Lon	FX	+44 20 7329 6266			
	Debt & Derivatives	+44 20 7329 6444			
	Credit	+44 20 7329 6609			
НK		+852 2844 7539			
Sing		+65 6349 7074			
NY		+1212 336 7750			